

## **CS Cone Crusher**

## Reach new height with KEFID

- Adopting laminated crushing principle
- O Protection device
- O Reasonable combination of speed and stroke
- O Bronze Bearing







CS cone crusher is a kind of high-efficiency spring cone crusher which applies advanced technology conception and strict analytical detection. The type of crushing chamber depend upon the size of feed and fineness of the crushed product. This crusher concentrates on the specialty of high-frequency, optimization of cavity-type, reasonable stroke. Because of good shape of final products, safety and reliable, low cost , this equipment is widely used in cement, construction aggregate, etc.

developments.

KEFID



# Better production size composition More stable heavy frame

- 1. High-performance. Combining optimal designing of chamber type with applying reasonable speed and stroke to make this kind of machine does more work with the same dynamic cone diameter. Therefore, this machine is of high-performance and manufacturing capacity compared with other cone crusher of the same type. Use laminated crushing principle, to make more cubic shape materials and less needle-like materials.
- 2. Good products size composition. The crusher applies for laminated crushing principle to make cubic shapes of final products stand for larger proportion. Acicular and flake shape products decrease and size fraction much more well-proportioned.



- 3. Good stability. If there is metal or other non-broken material come to the chamber, metal going through protection device will release it and then reset automatically. The protection device has fixed discharge opening returning point and the original discharge opening can returning back immediately after the metal goes through the crushing chamber.
- **4.** Convenient Cleaning-up. If the crusher stops under loading condition, hydraulic cleaning system can clean up the crushing chamber quickly so that decrease the downtime.
- 5. High reliability. Adopting main shaft with big diameter , heavy main frame and separate automatic Control System of thin oil lubrication system, so that it guarantees robustness and reliable operation of the crusher.
- 6. Easy maintenance and operation. All parts can be disassembled from top and the upper side, so that fixed cone and dynamic cone can be disassembled easily. Under high shock and vibration environment, bronze Bearing can keep excellent bearing capacity and it is much more economic and easy for maintenance.
- 7. Low production costs. Due for big capacity, high reliability and easy maintenance, the production costs has been reduced greatly.



## **Secondary Mobile • Mobile Cone Crusher**

#### **Main Features**


Add the adjustable function of vibrating screen installation angle, and strengthen the whole machine's production capacity.

Flexible and motorized parking function, and start the work mode quickly.

Possess the crushing unit interchangeable system and screening unit interchangeable system, satisfy different kind of production need.

#### Anytime, anywhere, transformation and upgrade

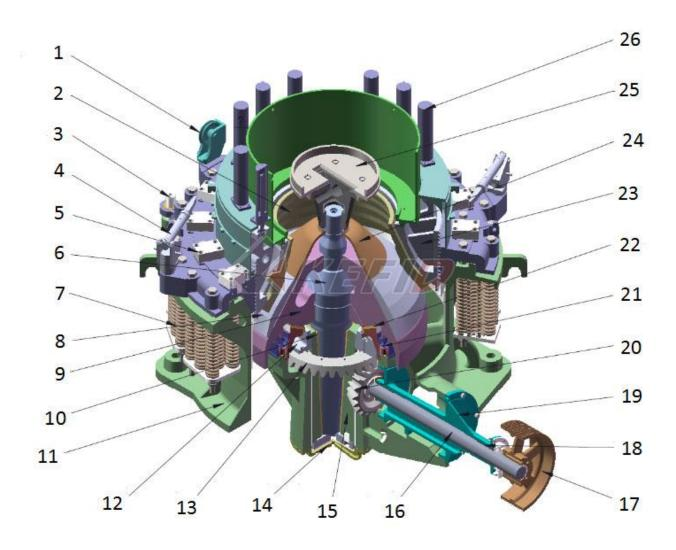
Mobile Cone Crusher is another kind of mobile crushing unit, mainly to satisfy different requirement of final products. Cone crusher replaces impact crusher to produce much harder and fine stone or sand products.



#### **Extended functions**

Impact crusher and cone crusher interchange system: One automobile body is common used in multiple type of machine, crushing unit interchange system and screening unit interchange system, only need to invest on single machine, in a short time, crushing unit interchange system and screening unit interchange system used in the same automobile body can be come true in the mine site, all the system in the overall unit match perfectly.





1- Pulley device	10- Inner bushing	19- Counter shaft frame
2- Concave	11- Frame	20- Pinion
3- Guide roller	12- Counter weight plate	21- Sealing ring
4- Pushing cylinder	13- Bevel gear	22- Bowl liner
5- Top cylinder	14- Lower bottom	23- Adjusting sleeve
6- Main shaft	15- Eccentric bushing	24- Main shaft sleeve
7- Spring	16- Transmission shaft	25- Distributing plate
8- Mantle	17- Belt pulley	26- Locking plate
9- Movable cone	18- Counter shaft bushing	



## **CS Cone Crusher Main Technical Data**

## **Standard**

			Feed Opening			2				
Model	Dia. mm (inch)	Cavity	Closing Side (mm)	Open Side (mm)	Outlet Setting (mm)	Shaft Speed (r/min)	Power (kw)	Capacity (t/h)	Weight (t)	Dimension (mm)
00075	000 (01)	Fine	83	102	9-22	580	75	45-91	15	2821×1880×
CSB75	900 (3')	Coarse	159	175	13-38			59-163		2164
	1295 (4 1/4')	Fine	109	137	13-31	485	185	109-181	27	2800×2342×
CSB160		Medium	188	210	16-38			132-253		
		Coarse	216	241	19-51			172-349		2668
CSB240	1650 (5 1/2')	Fine	188	209	16-38	485	220	181-327	55	3911×2870×
		Medium	213	241	22-51			258-417		
		Coarse	241	268	25-64			299-635		3771
CSB400	2134 (7')	Fine	253	278	19-38	435	315	381-726	110	4613×3251×
		Medium	303	334	25-51			608-998		
		Coarse	334	369	31-64			789-1270		4732

## **Short Head**

			Feed Opening			O. 6				
Model	Dia. mm (inch)	Cavity	Closing Side (mm)	Open Side (mm)	Outlet Setting (mm)	Shaft Speed (r/min)	Power (kw)	Capacity (t/hour)	Weight (t)	Dimension (mm)
CSD75	914 (3')	Fine	13	41	3-13	580	75	27-90	15	2821×1880×2
		Coarse	33	60	3-16			27-100		410
	1295 (4 1/4')	Fine	29	64	3-16	485	160	36-163	27	2800×2342×2 668
CSD160		Medium	54	89	6-16			82-163		
		Coarse	70	105	10-25			109-227		
	4070 /5	Fine	35	70	5-13			90-209		0047 0070 0
CSD240	1676 (5 1/2')	Medium	54	89	6-19	485	220	136-281	55	3917×2870×3 771
		Coarse	98	133	10-25			190-336		
		Fine	51	105	5-16			190-408		4400 0054
CSD400	2134 (7')	Medium	95	133	10-19	435	315	354-508	110	4130×3251×4
		Coarse	127	178	13-25			454-599		454

Note: Any change of CS Cone Crusher technical data shall not be advised additionally.



## Kefid 100TPH cobblestone crushing line in Uzbekista



MATERIAL: cobblestone

FEEDING SIZE (MM): 200mm

OUTPUT SIZE: 0-8mm,8-15mm

CAPACITY: 100T/H

**EQUIPMENT**: PE500X750, CSB75, 5X7615, 3YZS1860,

LSX920, GZG100-4, belt conveyor, electric box.

## Kefid 200TPH granite crushing line in Lebanon



MATERIAL: granite

OUTPUT SIZE: 0-5mm, 5-12mm, 12-25mm, 25-36mm

CAPACITY: 200T/H

**EQUIPMENT**: ZSW1300×4900Vibrating feeder、PE900×1200Jaw

Crusher、CSB160 Cone Crusher、CSD160 Cone Crusher



## The Strength of Kefid

Kefid Machinery is a leading and pioneering enterprise with the most advanced international level in R&D, manufacturing and selling of largescale crushing & screening plants and beneficiation plants.Located in a historic city and transportation hub in central China-Zhengzhou, covering 140 thousand square meters, Kefid has Shangjie and High-tech zone two production bases. Shangjie Zone which covers 80,000 square meters has three heavy-duty and modern integrated assembling workshops-occupying 50,000 square meters; High-tech zone has 22 floors R&D Management laboratory building with 26,000 square comprehensive equipments exhibition hall with 5,100 square meters, heavy-duty and modern integrated assembling workshop with 10,000 square meters, and also has the industry's most advanced machining workshop 20,000 square meters, and hundred sets of advanced large-scale vertical lathe, fixed lathe, planner, boring lathe, grinder and milling machines.













## SERVICE-With Me- Enjoy your pleasant journey

Your profit is our greatest concern and your praise is the biggest compliment that we diligently strive for. Our aim is, with the core of service, tailored for you the most valuable products with comprehensive pre-sale, sale and after sale service.

Tel: 0086-371-67999255

**Email: Sales@kefid.com** 



### **SPARE PARTS**

#### CS Cone Crusher




Mantle



Taper sleeve



Pressing cap



Bowl liner



Eccentric sleeve


#### Crushing Plant



Rotor Assembly



Liner Board



Hammer Bar



Wedge



Impact Plate

#### Sand-making Equipment



Circum Guard plate




Impact Plate



Impact Block



Hammer



wearproof Plate



#### **PRODUCT LIST**

**Stationary Crushers** 

JC Series Jaw Crusher

Jaw Crusher

C6X Series Jaw Crusher

Primary Impact Crusher

CI5X Series Impact Crusher

Impact Crusher

CS Cone Crusher

Spring Cone Crusher

HPT Cone Crusher

Deep Rotor VSI Crusher

B Series VSI Crusher

VSI6S vertical shaft impact crusher

**VU System Equipment** 

Dry Sand Making System

Dry-Mixed Mortar Sand Making Equipment

Concrete-Use Sand Making Equipment

**Grinding Mills** 

Ultra Fine Vertical Grinding Mill

VM - Vertical Grinding Mill

European Tech. Grinding Mill

Micro Powder Mill

Raymond Mill

Ball Mill

**Washing & Screening** 

F5X Heavy Vibrating Feeder

Screw Sand Washing Machine

Wheel Sand Washing Machine

Vibrating Feeder

Belt Conveyor

K series mobile plants

Primary mobile crushing plant

Mobile Secondary Crushing & Screening Plant

Independent Operating Combined Mobile Station

Fine crushing and screening mobile station

Fine crushing & washing mobile station

Three combinations mobile crushing plant

Four combinations mobile crushing plant

**Crawler Mobile Crusher** 

**Ore Beneficiation** 

Jaw Crusher

**HPT Cone Crusher** 

Ball Mill

Rotary Kiln

Flotation Machine

High Gradient Magnetic Separator

Address: National HI-TECH Industry Development Zone. Zhengzhou, China.

Tel: 0086-371-67999255(24 Hour) / 67988500

**Fax:** 0086-371-67998980 **Zip code:** 450001

Email:sales@kefid.com Web: http://www.kefid.com

